

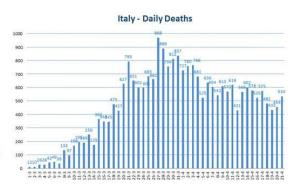
Flash Note: 21/04/2020

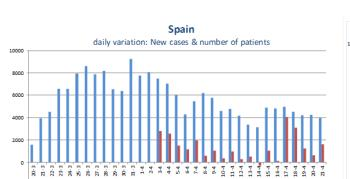
Alex Fusté

@AlexfusteAlex alex.fuste@andbank.com

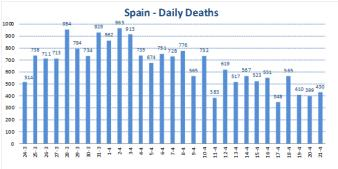
Italy, Spain, USA, World - Covid dynamics







Daily Cases



Daily Cases

-2000

Number of patients

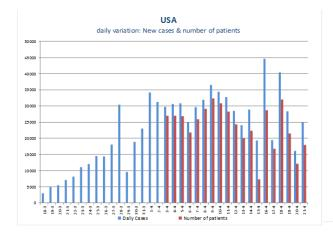
This document has been produced by Andbank, mainly for internal distribution and professional investors. This document should not be considered as investment advice or recommendation to buy any asset, product or strategy. References to any issuer or security, are not intended as any recommendation to buy or sell such securities.

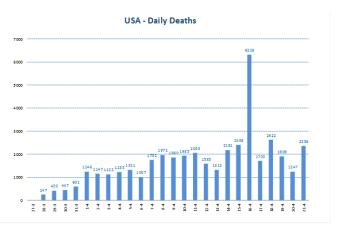
SPAIN

Number of patients



USA





This document has been produced by Andbank, mainly for internal distribution and professional investors. This document should not be considered as investment advice or recommendation to buy any asset, product or strategy. References to any issuer or security, are not intended as any recommendation to buy or sell such securities.



WORLD

| | Daily Change | Yesterday's | Acceleration | Acceleration |
|---|----------------------------|----------------------------------|------------------|------------------|
| | | Daily Change | vs yesterday (#) | vs yesterday (%) |
| Total resgistered cases (World) 2.452.439 2.536.250 | 83.811 | <u>64.937</u> | <u>18.874</u> | <u>29%</u> |
| USA 771.216 796.100 | 24.884 | 16.054 | 8.830 | 55% |
| Italy 181.228 183.957 | 2.729 | 2.256 | 473 | 21% |
| China 82.747 82.758 | 11 | 12 | -1 | -8% |
| Spain 200.210 204.178 | 3.968 | 4.266 | -298 | -7% |
| Germany 146.398 148.024 | 1.626 | 2.011 | -385 | -19% |
| France 114.657 117.324 | 2.667 | 2.051 | 616 | 30% |
| Iran 83.505 84.802 | 1.297 | 1.294 | 3 | 0% |
| UK 124.743 129.044 | 4.301 | 4.676 | -375 | -8% |
| Switzerland 27.944 28.063 | 119 | 204 | -85 | -42% |
| Republic, Korea 10.674 10.683 | 9 | 13 | -4 | -31% |
| Turkey 90.980 95.591 | 4.611 | 4.674 | -63 | -1% |
| Israel 13.654 13.942 | 288 | 292 | -4 | -1% |
| Brazil 39.548 40.814 | 1.266 | 2.623 | -1.357 | -52% |
| Luxembourg 3.558 3.618 | 60 | 8 | 52 | 650% |
| Japan 10.797 11.135 | 338 | 0 | 338 | |
| India 17.655 18.985 | 1.330 | 40 | 1.290 | 3225% |
| Mexico 8.261 8.772 | 511 | 764 | -253 | -33% |
| Argentina 2.941 3.031 | 90 | 102 | -12 | -12% |
| Diamond Princess 712 712 | - | 0 | 0 | |
| Hong Kong 1.026 1.030 | 4 | 0 | 4 | |
| Andorra 717 717 | - | 4 | -4 | -100% |
| Uruguay 528 535 | 7 | 11 | -4 | -36% |
| | | | | |
| Total Recovered (World) 642.676 671.301 | 28.625 | % Recovered ove | r Total cases | |
| USA 71.497 76.104 | 4.607 | 9,6% | | |
| Italy 48.877 51.600 | 2.723 | 28,1% | | |
| China 77.084 77.123 | 39 | 93,2% | | |
| Spain 80.587 82.514 | 1.927 | 40,4% | | |
| Germany 91.500 95.200 | 3.700 | 64,3% | | |
| France 37.409 39.181 | 1.772 | 33,4% | | |
| Iran 59.273 60.695 | 1.422 | 71,6% | | |
| | N/A | N/A | | |
| Switzerland 17.800 19.400 | 1.600 | 69,1% | | |
| Republic, Korea 8.114 8.213 | 99 | 76,9% | | |
| Turkey 13.430 14.918 | 1.488 | 15,6% | | |
| Israel 3.872 4.507 | 635 | 32,3% | | |
| Brazil 22.130 22.991 | 861 | 56,3% | | |
| | 33 | 18,5% | | |
| Luxembourg 637 670 | 80 | 11,1% | | |
| | | | | |
| | 419 | 17,2% | | |
| Japan 1.159 1.239 | | 17,2% 29,9% | | |
| Japan 1.159 1.239 India 2.854 3.273 | 419 | · · · · · | | |
| Japan 1.159 1.239 India 2.854 3.273 Mexico 2.627 2.627 | 419 | 29,9% | | |
| Japan 1.159 1.239 India 2.854 3.273 Mexico 2.627 2.627 Argentina 737 840 | 419 - 103 | 29,9% 27,7% | | |
| Japan 1.159 1.239 India 2.854 3.273 Mexico 2.627 2.627 Argentina 737 840 Diamond Princess 644 644 | 419 - 103 - | 29,9% 27,7% 90,4% | | |
| Japan 1.159 1.239 India 2.854 3.273 Mexico 2.627 2.627 Argentina 737 840 Diamond Princess 644 644 Hong Kong 630 650 | 419 - 103 - 20 | 29,9% 27,7% 90,4% 63,1% | | |

This document has been produced by Andbank, mainly for internal distribution and professional investors. This document should not be considered as investment advice or recommendation to buy any asset, product or strategy. References to any issuer or security, are not intended as any recommendation to buy or sell such securities.



| eration |
|---------|
| 493 |
| .381 |
| 25% |
| |
| |
| |
| |
| |
| |
| |
| |
| |
| |
| |
| |
| |
| |
| |
| |
| |
| |
| |
| |
| |
| |
| |
| |
| |
| |
| |

This document has been produced by Andbank, mainly for internal distribution and professional investors. This document should not be considered as investment advice or recommendation to buy any asset, product or strategy. References to any issuer or security, are not intended as any recommendation to buy or sell such securities.